# **Fiberoptic Displacement Sensor**

# **Model DMS-RC90**





For The Measurement of Distance, Displacement and Vibration for Targets  $> \emptyset$  5.3 mm

# **Features**

- 9 mm Operating Range
- 2.3 x 4.8 mm Fiber Bundle (Spot Size)
- Reflectance Compensated Output\*



# **Tip & Cable Dimensions**



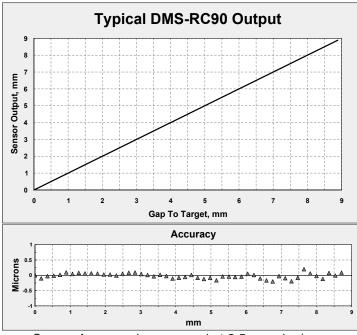
**OPERATING PRINCIPLE.** These are reflective type transducers based upon detecting the intensity of reflected light. RC Model sensors have a pair of fiberoptic detectors in the sensor tip. Light reflected off a target follows two separate paths back to the electronics where a ratiometric calculation provides the distance measurement which is independent of varying surface reflectance; i.e., **reflectance compensated**.

FEATURE	mm	inch	
Tip Outer Diameter, Ø B	7.925	0.312	
Fiberoptic Area	2.29 x 4.75	0.090 x 0.187	
Tip Length, B	38.1	1.5	
Cable Length, A	915	36	
Cable Diameter, Ø A	5.9	0.235	
Cable Min. Bend Radius	22	0.875	

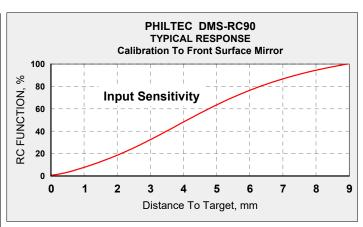
<sup>\*</sup>These sensors provide a <u>linearized distance output</u> with RS232 or USB communication. Dynamic light signals reflected from target surfaces are converted to distances by comparing the sensor signals to gap calibration tables stored on-board the sensor.



www.philtec.com







The analog signal input to the sensor's microprocessor (shown above) is converted to a linearized distance output by comparing the input signals to gap calibration tables stored on-board the sensor. The sensor can be gapped for measurements anywhere within the sensor's total operating range.

Standard Specifications - RC90								
Electronics Fiberoptics		USB or RS232						
Light Source	850 nm	Light Beam Spread	25°	Total Range	9 mm			
Input Voltage	+12 VDC	Cable Sheathing	PVC over Steel Monocoil	Linear Range	0 - 9 mm			
Input Current	500 ma max	Tip Epoxy Outgas	0.3% @ 200°C 2.4% @ 300°C	Reflectance Resolution	0.5%			
Bandwidth	5 KHz max	Tip Operating Pressure	10 bar	Temperature Resolution	0.06°C			
Iso-thermal Drift	0.05%	Tip Operating Temperature	-55 to 200°C continuous; to 300°C intermittent 1-2 hours	Resolution*  ADC AVG = 2  ADC AVG = 16  ADC AVG = 256  ADC AVG = 4096	** samples/sec 5208 651 41 2.5	<b>pk-pk</b> 400 nm 250 nm 130 nm 75 nm		
Weight	1.1 kg -2.4 lbs.	Fibers	Glass					

#### NOTES:

\*These specifications represent best case performance where:

- the target is flat, smooth and highly reflective
- · the sensor is perpendicular to the target
- the sensor is gapped to its range of highest sensitivity (~mid-range)
- · fiberoptic cable lengths are standard and the cables are not connectorized

Internally, the sensor continuously reads target data at a clock rate of 10416.75 Hz. ADC AVG = the number of internal readings averaged before sending data out to the PC.

Samples/Sec for any ADC AVG setting can be calculated as follows:

S/S = 10,416.75 / ADC AVG

<sup>\*\*</sup>DMS Control Software includes a data averaging filter for averaging data samples from: 2 samples (the fastest rate) to 4096 samples (best resolution).

# **Three Instruments To Choose From:**

- Model 2DMS-RC90 ... Two Channel DMS with RS232 output
- Model mDMS-RC90 ... miniDMS with RS232 output
- Model muDMS-RC90 ... miniDMS with USB output



2DMS-RC90



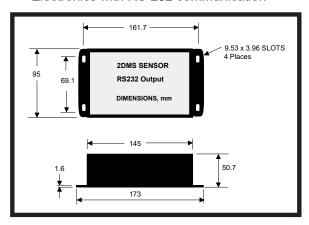
mDMS-RC90



muDMS-RC90

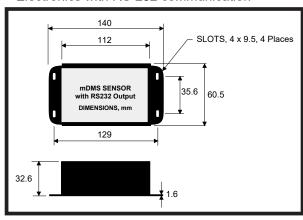
#### 1. Standard 2DMS units include:

Electronics with RS-232 communication



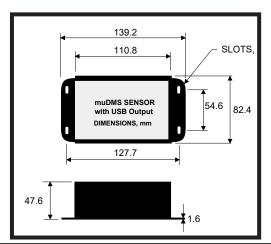
#### 2. mDMS units include:

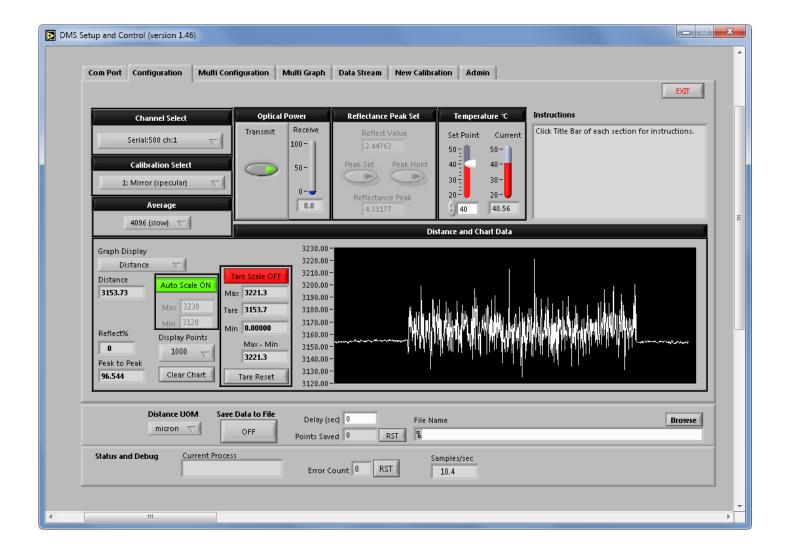
· Electronics with RS-232 communication



## 3. muDMS units include:

· Electronics with USB communication





## **DMS SETUP and CONTROL SOFTWARE**

Philtec provides freeware with every digital sensor purchase. This powerful software is a very useful tool for controlling sensors, viewing live data, and for saving data to files.

Sensors have storage capacity for 25 calibration tables. Every new sensor is provided with calibrations to:

- 1. A front surface mirror
- 2. A diffuse aluminum target

The DMS software provides means for copying and pasting sensor calibration data, as well as for creating and storing new calibration tables.

## SOFTWARE & FIRMWARE UPDATES

DMS sensors can be updated remotely at any PC. The most current edition of software and firmware is posted at http://philtec.com/downloadssupport/firmware.html.. A short tutorial video link is also available there.